

Magna-Tite®

The Fastener for Thin or Compressible Materials





Huck® Magna-Tite®

All-Aluminum Fastener Ideal for Thin or Low-Strength Materials

The Huck Magna-Tite® is a specialized aluminum structural rivet fastener well-suited for use within oversized holes and repair applications.

During installation, Magna-Tite clamps the joint with a broad blind-side bulb, making it ideal for installation in thin materials such as aluminum, fiberglass and plastic. Unlike other bulbing blind fasteners, the Magna-Tite has a unique embedded sealant applied between the pin and the sleeve. This sealant oozes into the joint during installation, completely filling any gap, and ensuring water resistance.

3/16", 1/4"

Materials	Aluminum
Headstyles	Protruding, Shaveable, Low Profile, 100° Oval Countersunk

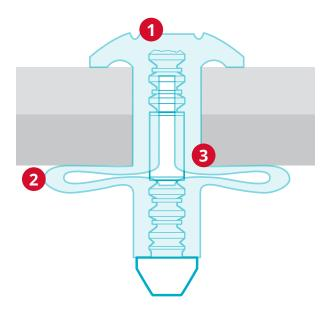




Available Sizes

- √ Broad blind-side bulbing action prevents pull-through
- ✓ Embedded sealant fills gaps to ensure water resistance
- √ Ideal for thin materials like aluminum, fiberglass and plastic
- **✓** Large footprint covers oversize holes
- √ Shaveable head styles allow repairs to look similar to OEM installations

Secure, Fast Installation



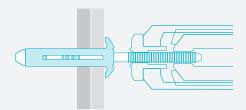
- 1 Shaveable head styles allow similar appearance to OEM rivet installations.
- 2 Large blind-side footprint for installation in thin or compressible materials where controlled strength is required.
- 3 Unique embedded sealant applied between the pin and sleeve.

Huck® Rivet Shaver 105-MT

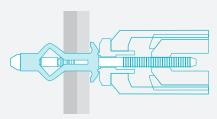
The Huck Rivet Shaver tool fits any standard size drill and burnishes 5/32", 3/16" and 1/4" shaveable rivet heads to leave a clean, solid appearance that closely matches solid or brazier head rivets



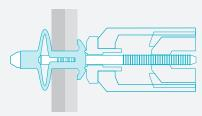
PART NO.	DESCRIPTION	
105-MT	Huck Rivet Shaver + Bit	
124351	Huck Rivet Shaver Bit	
124486	Huck Rivet Shaver Holder	



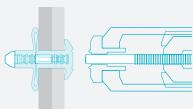
Insert the fastener into the hole and slip the installation tool over the pintail.



Press the trigger to initiate pulling action. As the tool pulls on the pintail, the shear ring feature on the pin pulls inside the sleeve fully expanding the diameter and drawing the work pieces together.

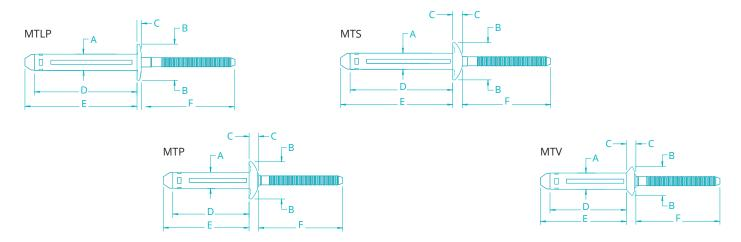


Continued pulling on the pintail expands the sleeve to maximum allowable diameter. As the shear ring reaches the backside of the work piece it breaks and catches on the tapered annular grooves, keeping high pressure on the blind side of the work pieces as the pin continues to draw down inside the sleeve.



A solid circle lock between the pin and sleeve is formed just prior to the pin breaking flush with the sleeve head, completing the installation

Data and Dimensions



Magna-Tite Dimensions

DIA.	PART NO.	GRIP RANGE	HOLE SIZE	A NOM	B NOM	C NOM	D MAX	E MAX	F MIN
Protruding Head		10 11 02							
Trott dain's fredd	MTP-B6-5S	.050312	.205221	.199	.453	.113	.890	1.020	.940
	MTP-B6-6S	.100375	.205221	.199	.453	.113	.940	1.070	.940
(3/16")	MTP-B6-8S	.250500	.205221	.199	.453	.113	1.090	1.120	.940
(3/10)	MTP-B6-10S	.375625	.205221	.199	.453	.113	1.215	1.345	.940
	MTP-B6-103	.500750	.205221	.199	.453	.113	1.340	1.470	.940
	MTP-B8-4S	.040250	.250263	.239	.530	.113	.825	.990	.950
	MTP-B8-6S	.125375	.250263	.239	.530	.120	.955	1.120	.950
8	MTP-B8-7S	.160410	.250263	.239	.530	.120	.985	1.150	.950
8 (1/4")	MTP-B8-8S	.250500	.250263	.239	.530	.120	1.075	1.130	.950
(174)	MTP-B8-10S	.375625	.250263	.239	.530	.120	1.200	1.365	.950
	MTP-B8-12S	.500750	.250263	.239	.530	.120	1.325	1.490	.950
Shaveable Head	10111 -00-123	.500750	.230203	.233	.550	.120	1,525	1.490	.930
6	MTS-B6-8S	.050500	.205221	.199	.453	.113	1.010	1.140	.940
(3/16")	MTS-B6-12S	.050750	.205221	.199	.453	.113	1.260	1.390	.940
Low Profile (non-s		.030 .730	.203 .221	.133	.+33	,115	1.200	1.550	.,,,,,
Low Frome (non-3	MTLP-B6-4	.050250	.205221	.199	.442	.051	.840	.970	.940
6	MTLP-B6-8	.187500	.205221	.199	.442	.051	1.090	1.220	.940
(3/16")	MTLP-B6-12	.375750	.205221	.199	.442	.051	1.260	1.390	.940
, ,	MTLP-B6-12X	.050750	.205221	.199	.442	.051	1.260	1.390	.940
100° Countersunk			00	1.33				1,000	
	MTV-B6-5S	.070312	.205221	.199	.365	.043	.910	1.040	.940
6	MTV-B6-7S	.160410	.205221	.199	.365	.043	1.010	1.140	.940
	MTV-B6-8S	.250500	.205221	.199	.365	.043	1.090	1.220	.940
(3/16")	MTV-B6-10S	.375625	.205221	.199	.365	.043	1.215	1.345	.940
	MTV-B6-12S	.500750	.205221	.199	.365	.043	1.340	1.470	.940

Installed Values in Nominal Grip (lbs.)

		HEAD STYLES								
DIA.		PROTR	PROTRUDING SH		SHAVEABLE		LOW PROFILE		OVAL	
		MIN.	TYP.	MIN.	TYP.	MIN.	TYP.	MIN.	TYP.	
	Shear	550	630	550	630	300*	350	550	630	
3/16"	Tensile	390	450	390	450	390	450	390	450	
	Pin Retention	70	100	70	100	70	100	70	100	
	Shear	950	1100							
1/4"	Tensile	575	650							
	Pin Retention	70	100							

^{*550} lbs. minimum in minimum grip only

Ordering Information

Follow the form below to construct a part number for ordering Magna-Tite®. Refer to the Grip Tables for grip numbers.

MT(HEAD STYLE) – (MATERIAL) (DIAMETER) — (GRIP NUMBER) (SHAVEABLE OR NOT)

Example: MTP-B6-8S is a Protruding Head Magna-Tite, Aluminum, 3/16" Diameter, 8 Grip, Shaveable

HEAD STYLE	PREFIX
Protruding Head	Р
Shaveable Head	S
Low Profile	LP
Countersunk Oval Head	V

MATERIAL	CODE
Aluminum	В

DIA.	CODE
3/16"	6
1/4"	8
5/16"	10

Materials and Finishes

MATERIAL	SLEEVE	PIN	SLEEVE FINISH	PIN FINISH	
Aluminum	5000 Series	7000 Series	Clear Chromate	Clear Chromate	



Advanced Huck® Tooling

Huck offers a choice of hydraulic installation tools designed for the the Magna-Tite. Supporting these tools is Huck's Powerig® 940, a portable hydraulic power source for moderate production and repair applications.

Installation Tools - Weight and Dimensions

		_						
DIA.	MODEL	NOSE ASSEMBLY	INSERT	TYPE	WEIGHT	LENGTH	HEIGHT	WIDTH
	BV4500-118	99-3487-6MT	- 126969-Protruding, 126970-Flat*	Battery	5 LBS	14.25"	10.63"	3.75"
	2022	99-3487-6MT		Pneudraulic	5.4 LBS	8.6"	12.6"	4.4"
3/16"	2024	99-3487-6MT		Pneudraulic	5.75 LBS	8.9"	12.6"	4.4"
	202	00 2497 CMT		Pneudraulic	5.1 LBS	8.6"	12.5"	4.1"
	2480	99-3487-6MT		Hydraulic	2.2 LBS	8.6"	6.5"	1.9"
	BV4500-118	99-3487-8MT		Battery	5 LBS	14.25"	10.63"	3.75"
	2022	99-3487-8MT		Pneudraulic	5.4 LBS	8.6"	12.6"	4.4"
1/4"	2024	99-3487-8MT	126971-Protruding, 126972-Flat*	Pneudraulic	5.75 LBS	8.9"	12.6"	4.4"
	202	00 2497 9MT	1205/21100	Pneudraulic	5.1 LBS	8.6"	12.5"	4.1"
	2480	99-3487-8MT	Ī	Hydraulic	2.2 LBS	8.6"	6.5"	1.9"

^{*}Insert Included with nose assembly



Howmet Fastening Systems

Industrial Division Brands















Huck, Marson, Recoil, Keysert, Camloc, Simmonds and Snep are trademarks of Howmet Aerospace Inc. and/or its subsidiaries.

North America

Waco Operations

PO Box 8117 8001 Imperial Drive Waco, TX 76714-8117 Tel: +1 800-388-4825 Fax: +1 800-798-4825 sales.waco@howmet.com

Tracy Operations

1925 North MacArthur Drive Tracy, CA 95376 Tel: +1 800-826-2884 Fax: +1 800-573-2645 sales.idg@howmet.com

Kingston Operations

1 Corporate Drive Kingston, NY 12401 Tel: +1 800-278-4825 Fax: +1 845-334-7333 sales.kingston@howmet.com

Global

Telford Operations

Unit C, Stafford Park 7 Telford, Shropshire England TF3 3BQ Tel: +44 (0) 1952-290011 Fax: +44 (0) 1952-290459 sales.telford@howmet.com

Melbourne Operations

1508 Centre Road Clayton, Victoria Australia 3168 Tel: +613-8545-3333 Fax: +613-8545-3390 sales.melbourne@howmet.com

Tokyo Operations (Japan & Korea)

8F CIRCLES Nihonbashi-Bakurocho Bldg 1-5-12 Nihonbashi-Bakurocho 103-0002 Tokyo Japan Tel: +81-3-5642-8360 Tel: +81-3-5642-8361 x8365 Fax: +81-3-5644-5772

Suzhou Operations

58 Yinsheng Road, SIP Suzhou, Jiangsu 215126 China Tel: +86-512-62863800-8888

hfsindustrial.com YouTube.com/HFSIndustrial

The information contained in this publication is only for general guidance, and is not intended to create any warranty, express, implied, or statutory; all warranties are contained only in Howmet Fastening Systems' written quotations, acknowledgments, and/or purchase orders. It is recommended that the user secure specific, up-to-date data and information regarding each application and/or use of such products.